CE 817 - Advanced Network Security

Lecture 6

Mehdi Kharrazi Department of Computer Engineering Sharif University of Technology



Acknowledgments: Some of the slides are fully or partially obtained from other sources. Reference is noted on the bottom of each slide, when the content is fully obtained from another source. Otherwise a full list of references is provided on the last slide.



Intrusion Detection — How?

- Where do sensors go?
- How do you put them there?

Sensors

Locations



- Outside the firewall?
- We know there are bad guys there; what's the point?
- Just inside? What's the threat model?
- On sensitive internal nets?
- In front of each sensitive host?
- In "dark space"?

What's Dark Space?



- A block of address space not used by real machines and not pointed to by DNS entries
- There is no legitimate reason to send packets to such addresses
- Therefore, any host sending to such addresses is up to no good
- Commonly used to detect scanning worms

What's the Purpose?



- Inside the firewall? Detect data exfiltration
- Sensitive internal nets: detect threats aimed at them
- Watching each host? Detect attacks on inside hosts from other hosts on the same LAN
- Dark space? Detect scanning worms (and attackers)



- Many organizations implement "auto-quarantine"
- This is especially common for university residence hall networks
- Machines that do too much scanning (and in particular attempt to probe dark space) are assumed to be virus-infected
- They're moved to a separate net; the only sites they can contact are Windows Update, anti-virus companies, and the like

Honeypots and Honeynets



- Special-purpose host or network designed to be attacked
- Equipped with many monitoring options
- Lure the attacker in deeper
- Waste the attacker's time; study the attacker's technique
- Note well: keeping honeypot (and dark space) addresses secret is vital

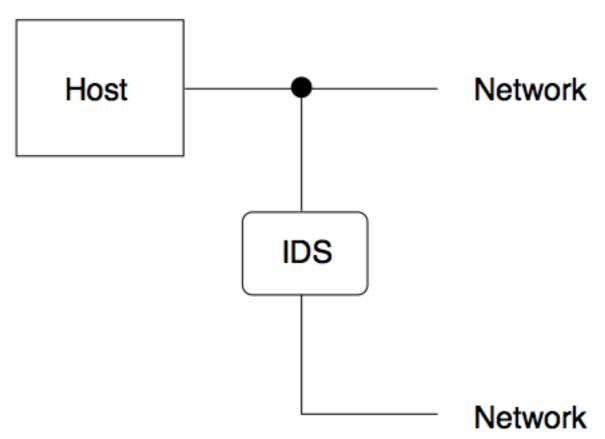
Host- or Net-Resident?



- Suppose you want to monitor each host. Where does the monitor live?
- Dedicated in-line hardware: good, but expensive
- On the host: cheap, but subvertible



Net-Resident: Parallel



- Very unobtrusive
- But need special hardware to tap an Ethernet
- Need some network connection to the IDS

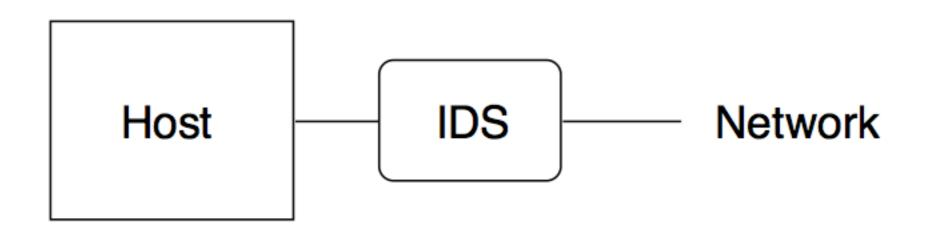
Tapping an Ethernet



- Cannot simply wire IDS to jack
- Best solution: one-way tap gear
- Some switches have a monitoring port (AKA spanning port, mirroring port, etc) — can receive copies of data from any other port
- For 10BaseT nets, use a hub instead of a switch



Net-Resident: Serial



- Can't miss packets
- But if it crashes, the host is unreachable
- Can the IDS box be hacked?

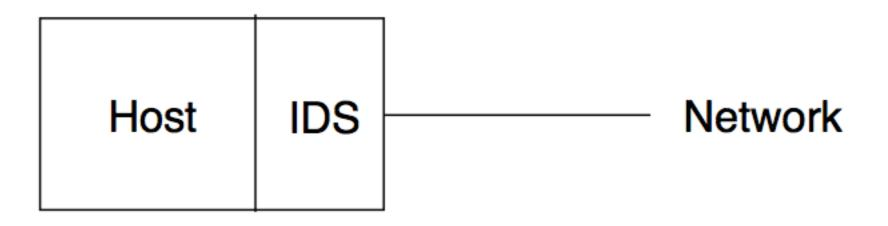
TCP Normalization



- Attackers can play games with TCP/IP to confuse network-resident IDS
- Example: overlapping fragments:
 - s u n o r m
 - root
- Which fragment is honored?
- TTL games: give some packets a TTL just high enough to reach the IDS, but not high enough to reach the destination host
- Solution: TCP normalizer, to fix these



Host-Resident Monitor



- No special hardware needed
- IDS sees exactly what host sees
- But subvertible
- Useful precaution: immediately transmit IDS data elsewhere



The Big Advantages of Host IDS

- More time
- More context
- Everything is reassembled
- Look at entire item, not streams

Extrusion Detection



- Detect bad things leaving your network
- Detect sensitive things leaving your network
- Finds theft of inside information, either by attacker or by rogue insider
- Can be done in the network or in application gateways

Simple Logging

Simple Logging



- I (Steven Bellovin) ran this command for a while, on two hosts:
 - tcpdump -p -l "tcp[13] == 0x2 and dst \$us"
- What does it do?
- Logs all TCP SYN-only packets addressed to us (tcp[13] is the flags byte in the TCP header; 0x2 is SYN)

Some Results



- About 85 probes apiece, during a 30-hour run
- 63 different ports scanned
- Some obvious: http, ssh, Windows file-sharing, SMTP, web proxy
- Some strange: 49400–49402, 8081–8090, 81–86
- Some threatening: terabase, radmin-port
- Most probers looked at one port; one looked at 46 ports



The Most Probed Ports

C	
Scans	Port
3	ms-wbt-server
3	ssh
5	8000
5	http-alt
6	ms-sql-s
6	radmin-port
7	BackupExec
8	smtp
9	WebProxy
9	http



- WebProxy and SMTP are probably for spam email and connection-laundering
- The others look like probes for known vulnerabilities
- http could have been a "spider" or it could be looking for known holes



- I see more probes here than elsewhere. Why?
- There are different "neighborhoods" ranges of IP addresses in cyberspace
- University networks are good hunting grounds few firewalls, good bandwidth, many poorly-administered machines
- Newly-allocated network blocks have few hosts, and aren't scanned as much

Finding Compromised Hosts

Finding Compromised Hosts



- Suppose you've identified a compromised host. Now what?
- Get data: IP address and (when feasible) MAC address
- Find it

Databases



- Must be able to map IP address to location
- Must be able to map IP address to person
- Difficult on campus wide-open nets
- Primary reason for host registration in many places

Layer 2 Data



- Enterprise-grade switches are "managed"
- They can map an IP address or a MAC address to a physical port
- Especially useful if the attacker is forging addresses. . .



Switch Data

<u>Home</u> + <u>Switch View</u> + <u>Port View</u> + <u>Jacks View</u> + <u>Search Jacks</u> + <u>Search Host</u>

MAC Address:	0003BA1077F7
Submit	Reset

0003BA1077F7 is not staticly registered

Location	First Seen	Last Seen
	02-aug-2004 16:03:27	, , , , , , , , , , , , , , , , , , ,
<u>cepsr-7-1.net:6/9</u>	09-may-2006 21:39:18	31-oct-2006 14:52:13

ARP cache			
IP	MAC	Last Seen	
128.59.16.72	0003BA1077F7	13-nov-2006 22:17:50	

• Note that a single MAC address has shown up on two different switch ports, in different buildings. This is reasonable for a laptop, but not for a server!





 [Bellovin06] COMS W4180 — Network Security Class Columbia University, Steven Bellovin, 2006.