CE 874 - Secure Software Systems

Taint Analysis

Mehdi Kharrazi
Department of Computer Engineering
Sharif University of Technology




Acknowledgments: Some of the slides are fully or partially obtained from other sources. Reference is noted on the bottom of each slide, when the content is fully obtained from another source. Otherwise a full list of references is provided on the last slide.





- In many instances we only have access to the binary
- How do we analyze the binary for vulnerabilities?
- How do we protect the binary from exploitation?
- This would be our topic for the next few lectures



REAL Programmers code in BINARY.





- Access to the source code often is not possible:
 - Proprietary software packages
 - Stripped executables
 - Proprietary libraries: communication (MPI, PVM), linear algebra (NGA), database query (SQL libraries)
- Binary code is the only authoritative version of the program
 - Changes occurring in the compile, optimize and link steps can create nontrivial semantic differences from the source and binary
- · Worms and viruses are rarely provided with source code



Binary Analysis and Editing

- Analysis: processing of the binary code to extract syntactic and symbolic information
 - Symbol tables (if present)
 - Decode (disassemble) instructions
 - Control-flow information: basic blocks, loops, functions
 - Data-flow information: from basic register information to highly sophisticated (and expensive) analyses



Binary Analysis and Editing

- Binary rewriting: static (before execution) modification of a binary program
 - Analyze the program and then insert, remove, or change the binary code, producing a new binary
- **Dynamic instrumentation**: dynamic (during execution) modification of a binary program
 - Analyze the code of the running program and then insert, remove, or change the binary code, changing the execution of the program
 - Can operate on running programs and servers



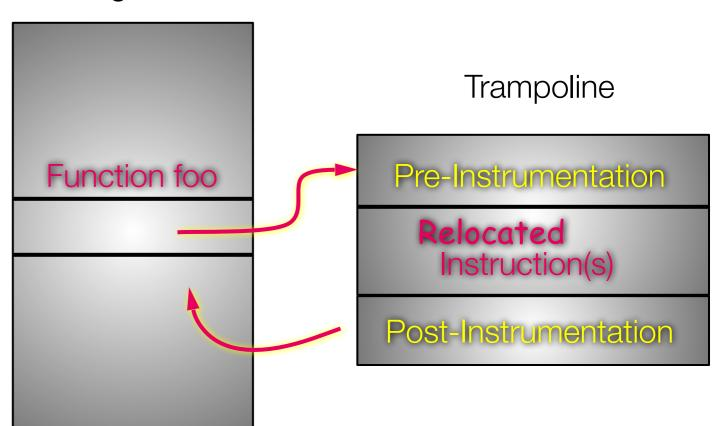
Uses of Binary Analysis and Editing

- Cyber-forensics
 - Analysis: understand the nature of malicious code
 - Binary-rewriting: produce a new version of the code that might be instrumented, sandboxed, or modified for study
 - Dynamic instrumentation: same features, but can do it interactively on an executing program
 - Hybrid static/dynamic: control execution and produce intermediate versions of the binary that can be re-executed (and further instrumented)
- Program tracing: instructions, memory accesses, function calls, system calls, . . .
- Debugging
- Testing, Performance profiling Performance modeling
- Reverse engineering

Binary patch



Application Program



pop ecx; puts the return address to ecx
jmp ecx; jumps to the return address

After Patch:

pop ecx; puts the return address to ecx

cmp ecx, 0x08048456; check that we return to the right place

jne 0x41414141 ; crash
jmp ecx; effectively return





 A DBI is a way to execute an external code before or/and after each instruction/routine

initial_instruction_1
initial_instruction_2
initial_instruction_3
initial_instruction_4



- With a DBI you can:
 - Analyze the binary execution step-by-step
 - Context memory
 - Context registers
 - Only analyze the executed code

```
jmp_call_back_before
initial_instruction_1
jmp_call_back_after

jmp_call_back_before
initial_instruction_2
jmp_call_back_after

jmp_call_back_after

jmp_call_back_after

jmp_call_back_after

jmp_call_back_after

jmp_call_back_after
```



Available Tools

- Binary re-writing:
 - e.g.: Alto, Vulcan, Diablo, etc.
- Binary Instrumnetation:
 - e.g. PIN, Valgrind, DynInst, etc



Dynamic Taint Analysis for Automatic Detection, Analysis, and Signature Generation of Exploits on Commodity Software, J. Newsome and D. Song, NDSS 2005.

Motivation



- Worms exploit several software vulnerabilities
 - buffer overflow
 - "format string" vulnerability
- Attack detectors ideally should:
 - Detect new attacks and detect them early
 - Be easy to deploy
 - Few false positives and false negatives
 - Be able to automatically generate filters and sharable fingerprints





- Attack detectors are:
 - Coarse grained detectors
 - Detect anomalous behavior but do not provide detailed information about the vulnerability
 - Scan detectors, anomaly detectors
 - Fine grained detectors are highly desirable
 - Detect attacks on programs vulnerabilities and hence provide detailed information about the attack
 - But some require source code (typically not available for commercial software), recompilation, bounds checking, library recompilation, source code modification, etc.
 - Other options: content-based filtering (e.g., IDS' such as snort and Bro),
 but automatic signature generation is hard



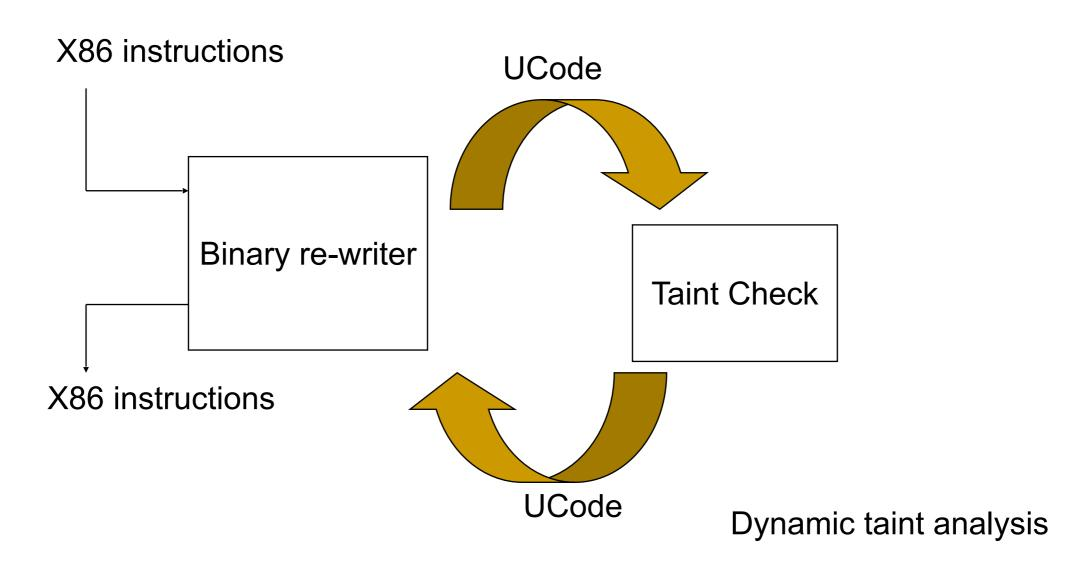
TaintCheck: Basic Ideas

- Program execution normally derived from trusted sources, not attacker input
- Mark all input data to the computer as "tainted" (e.g., network, stdin, etc.)
- Monitor program execution and track how tainted data propagates (follow bytes, arithmetic operations, jump addresses, etc.)
- Detect when tainted data is used in dangerous ways



Step 1: Add Taint Checking code

 TaintCheck first runs the code through an emulation environment (Valgrind) and adds instructions to monitor tainted memory.





TaintCheck Detection Modules

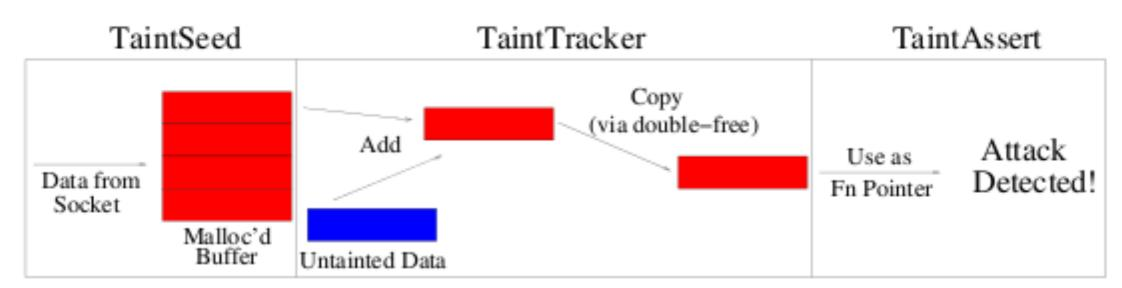


Figure 1. TaintCheck detection of an attack. (Exploit Analyzer not shown).

- TaintSeed: Mark untrusted data as tainted
- TaintTracker: Track each instruction, determine if result is tainted
- TaintAssert: Check is tainted data is used dangerously
 - Jump addresses: function pointers or offsets
 - Format strings: is tainted data used as a format string arg?
 - System call arguments
 - Application or library customized checks

TaintSeed



- · Marks any data from untrusted sources as "tainted"
 - Each byte of memory has a four-byte shadow memory that stores a pointer to a Taint data structure if that location is tainted
 - records the system call number, a snapshot of the current stack and a copy of the data that was written.
 - Else store a NULL pointer

Memory is mapped to TDS



TaintTracker

- Tracks each instruction that manipulates data in order to determine whether the result is tainted.
 - When the result of an instruction is tainted by one of the operands,
 TaintTracker sets the shadow memory of the result to point to the same
 Taint data structure as the tainted operand.

Memory is mapped to TDS

Result is mapped to TDS

TaintAssert



 Checks whether tainted data is used in ways that its policy defines as illegitimate

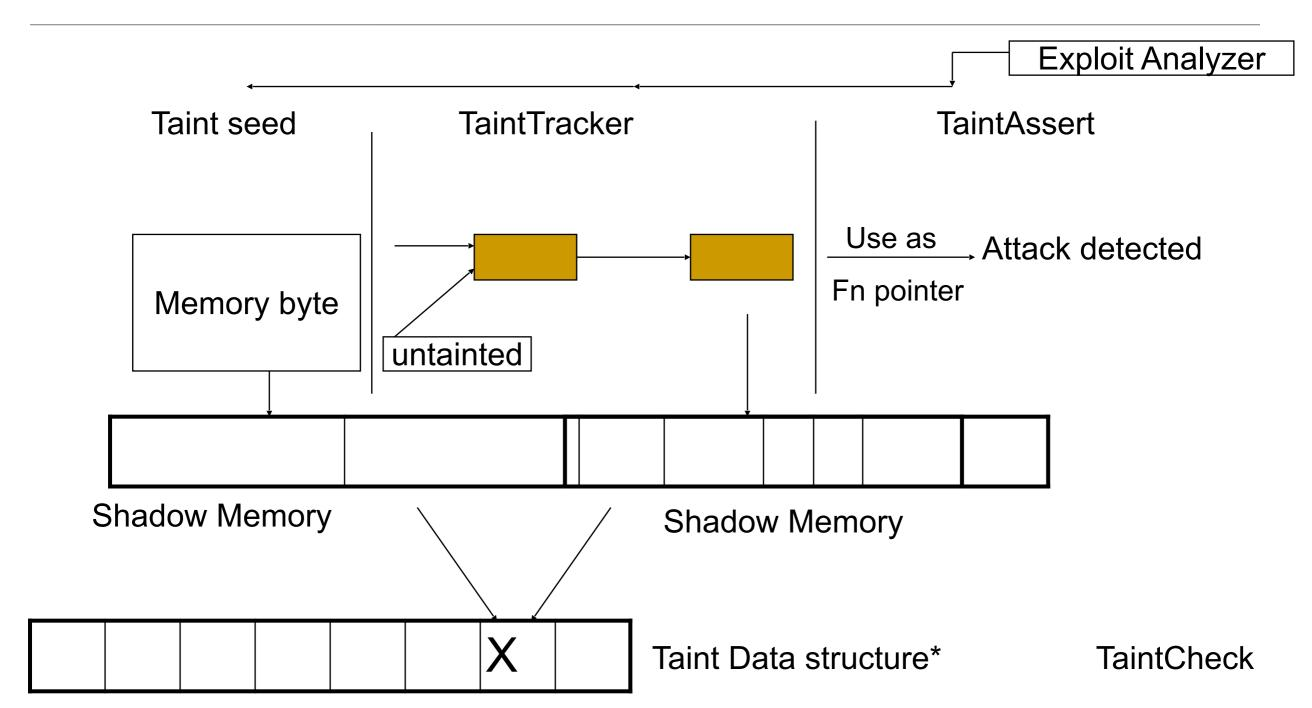
Memory is mapped to TDS

Operand is mapped to TDS

vulnerability



TaintCheck Operation



^{*}TDS holds the system call number, a snapshot of the current stack, and a copy of the data that was written

Exploit Analyzer



- Provides useful information about how the exploit happened, and what the exploit attempts to do
- Useful to generate exploit fingerprints
- Usage:
 - Identifying vulnerabilities.
 - Generating exploit signature.

Memory is mapped to TDS — Operand is mapped to TDS — vulnerability





- · Jump addresses:
 - Checks whether tainted data is used as a jump target
 - Instrument before each Ucode jump instruction
- Format strings:
 - Checks whether tainted data is used as format string argument
 - Intercept calls to the printf family of functions
- System call arguments:
 - Checks whether the arguments specified in system calls are tainted
 - Optional policy for execv system call
- Application or library-specific checks:
 - To detect application or library specific attacks



When does TaintCheck Fail?

- A false negative occurs if an attacker can cause sensitive data to take on a value without that data becoming tainted
 - E.g. if (x == 0)y = 0; else if (x == 1)y = 1; ...
- If values are copied from hard-coded literals, rather than arithmetically derived from the input
 - IIS translates ASCII input into Unicode via a table
- · If TaintCheck is configured to trust inputs that should not be trusted
 - data from the network could be first written to a file on disk, and then read back into memory



When does TaintCheck give a False Positive?

- TaintCheck detects that tainted data is being used in an illegitimate way even when there is no attack taking place. Possibilities:
 - There are vulnerabilities in the program and need to be fixed, or
 - The program performs sanity checks before using the data



$$x = get_input(y)$$
 $y = x + 42$
...
 $goto y$

Val


Var

$$x = get_input(y)$$

$$y = x + 42$$

$$y = x + 42$$

goto y



 $x = get_input(y)$ y = x + 42

•••

goto y

T		
Var	Tainted?	









	= get	_input()
	500_	pac(The Wife Control of the Control of t	,

$$y = x + 42$$

goto y

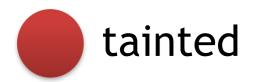
Input is tainted

Var Val

TaintSeed

L

Var Tainted?







	Var	Val	
= get_input() y = 0 +	X	7	
···			
goto y			

T	
Var	Tainted?
X	T







		Var	Val
= g = g goto	et_input(+	X y	7 49
5010	tainted		

TaintTracker

Var	Tainted?
X	T
У	T







<pre>= get_</pre>	_input()
	+	

Var	Val
X	7
y	49

goto	

T	
Var	Tainted?
X	T
y	T

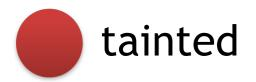






	Var	Val
= get_input() = d +	X	7
	У	49
goto Policy Violation Detected		

T	
Var	Tainted?
X	T
У	Т







Val



= get_	_input()
		Committee Commit	

Policy Violation
Detected

x 7

Var

/ 49

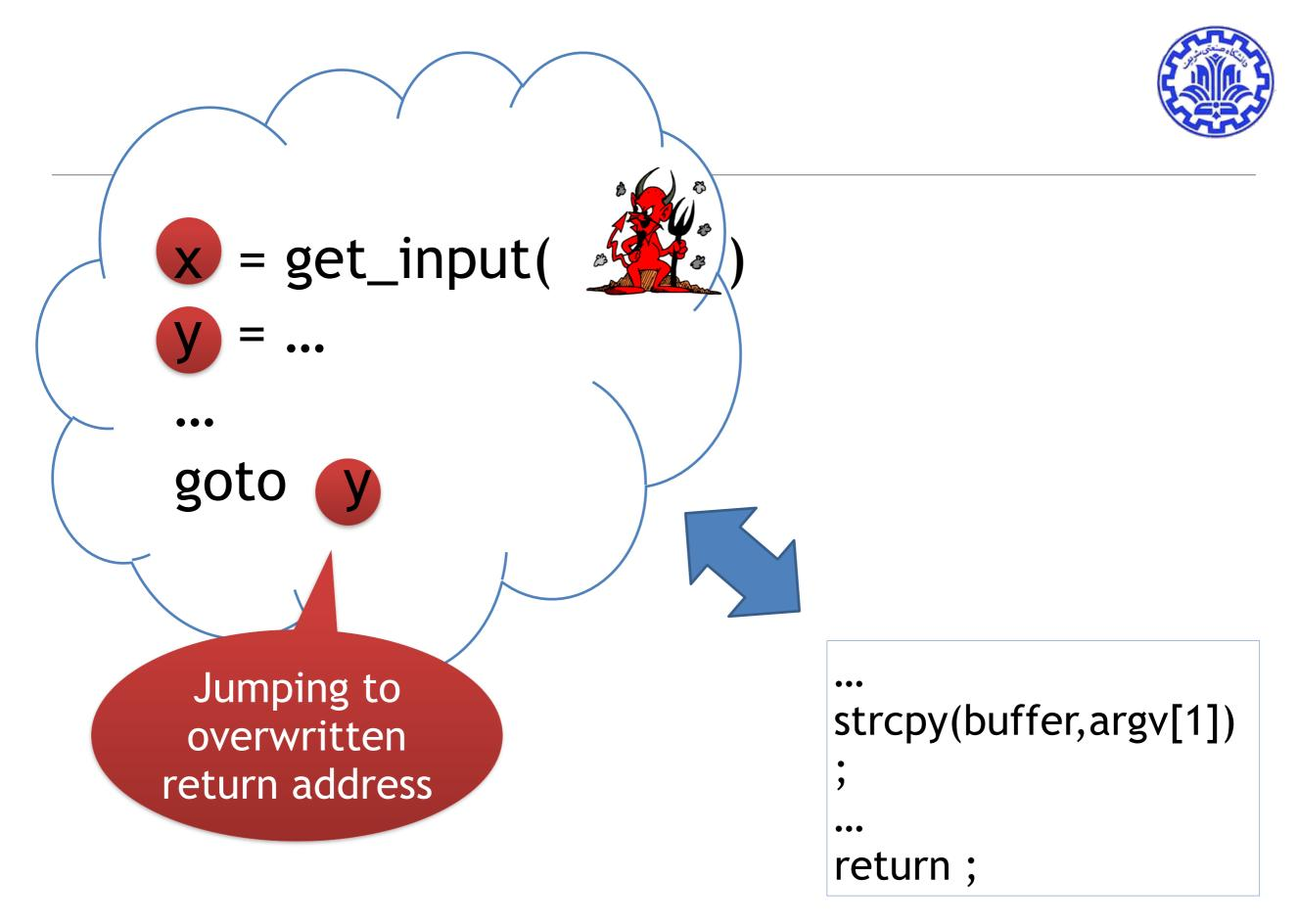




TaintAssert

Var	Tainted
X	Т

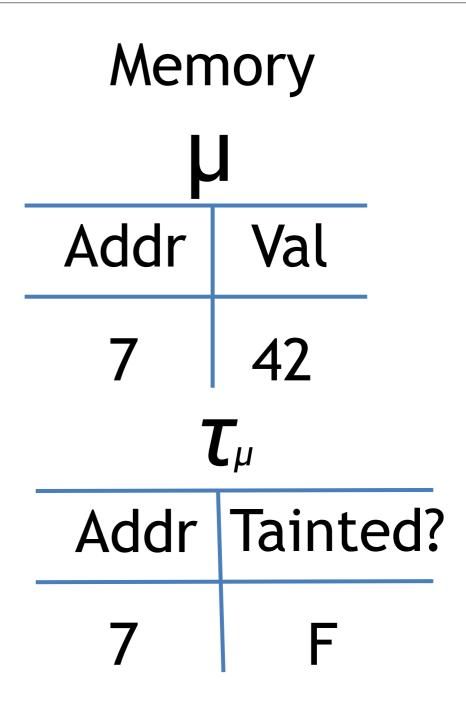
y



Memory Load



Variables			
Var	Val		
X	7		
T			
Var	Tainted?		
X	T		







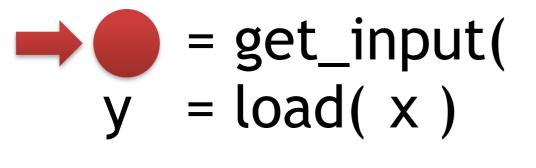
```
x = get_input(x)
y = load(x)
...
goto y
\mu = \frac{Var}{Addr} = \frac{Val}{Addr}
7 = 42
```

T	Addr	Tainted?
C μ	7	F



Problem: Memory Addresses

Problem.	Memory	Addresses



goto y

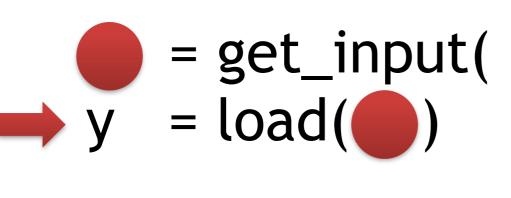
\$ \$ \$ \$ \$ \$ \$ \$ \$ \$ \$ \$ \$ \$ \$ \$ \$ \$ \$)
	,

٨	Var	Val
	X	7

T _	Addr	Tainted?
L μ	7	F









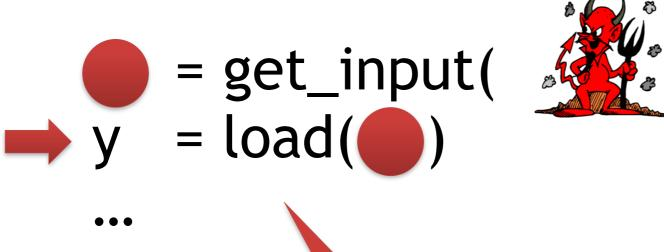
Δ	Var	Val
	X	7

• • •	
goto	У

T	Addr	Tainted?
L μ	7	F

Problem: Memory Addresses





 $\Delta \frac{\text{Var}}{\text{Val}}$

goto y

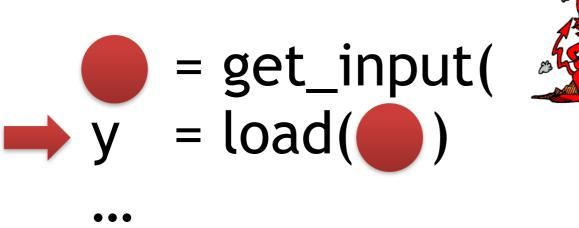
μ Addr Val 7 42

All values derived from user input are tainted??

T	Addr	Tainted?
L µ -	7	F



Val



goto y

		Λ	Var
**)		X

	Addr	Val
μ	7	42

T _	Addr	Tainted?
L μ	7	F



Val

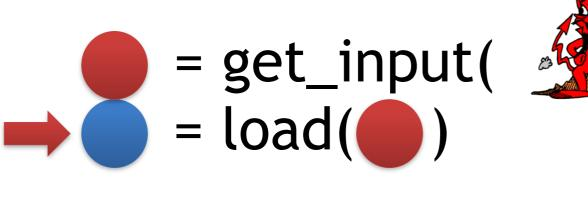
 Δ Var Δ

Addr Val
7
42

goto y

T	Addr	Tainted?
L μ	7	F





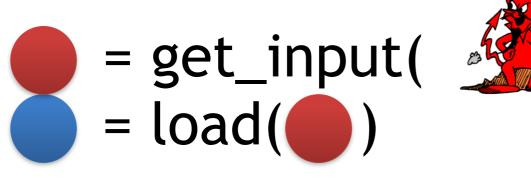


Λ	Var	Val
	X	7

goto y

T	Addr	Tainted?
L μ	7	F



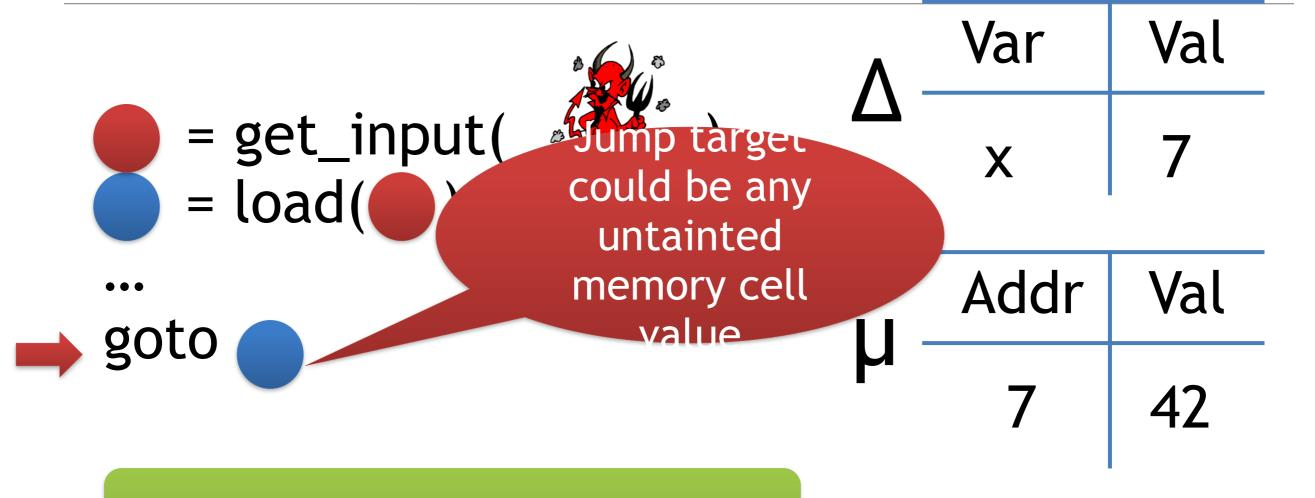




Δ.	Var	Val
	X	7

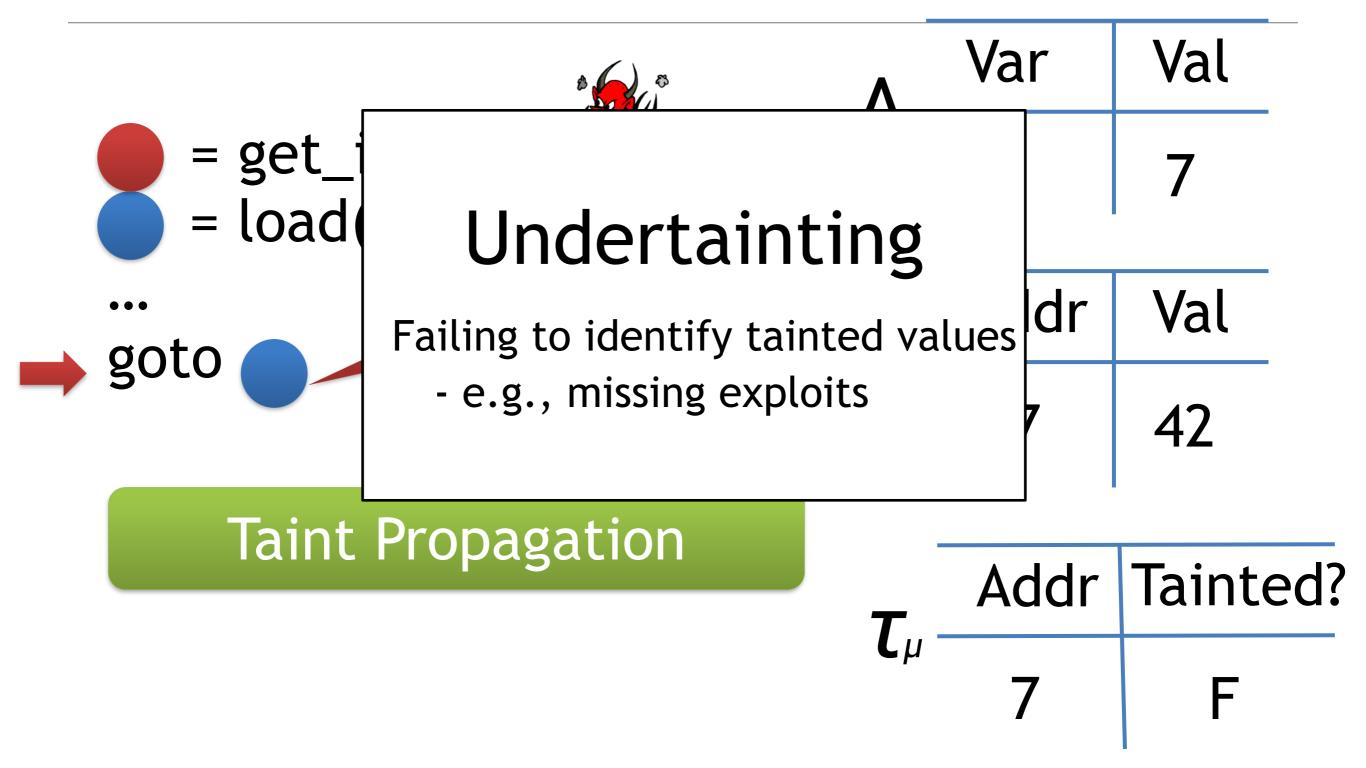
T	Addr	Tainted?
L μ	7	F





T μ -	Addr	Tainted?
	7	F





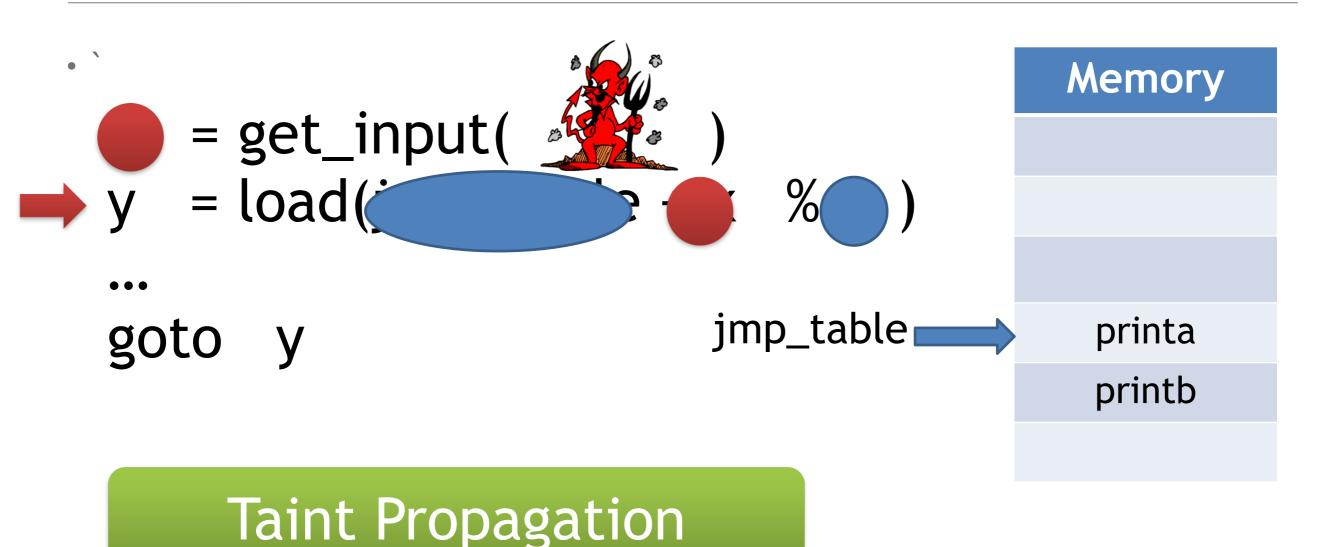


```
math display="block" | The state of the
```

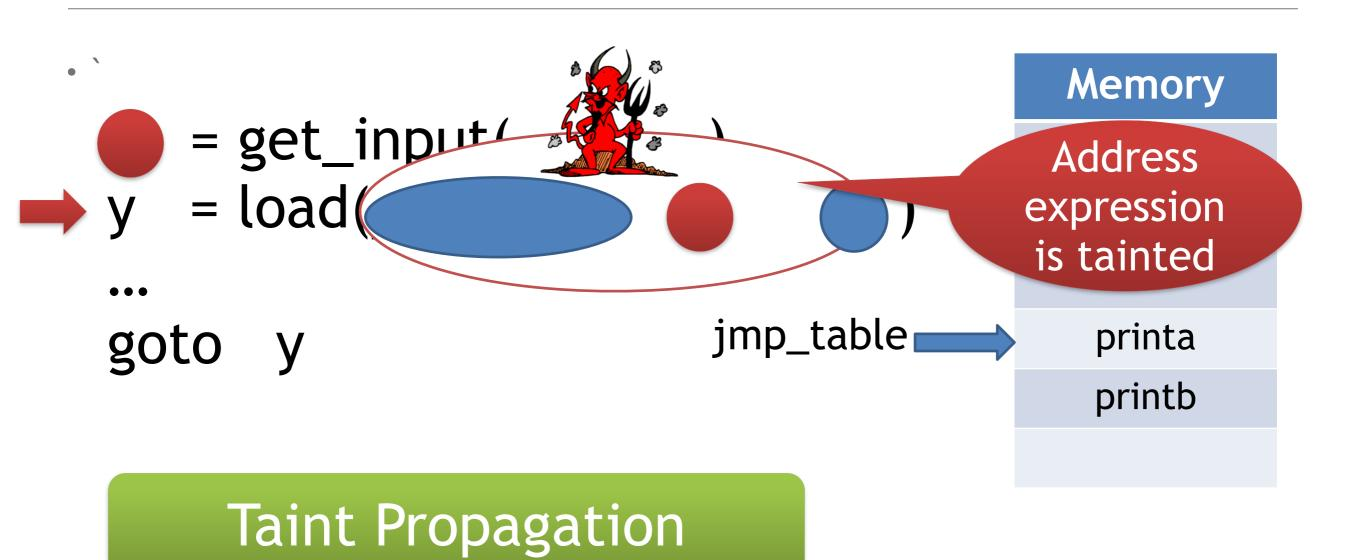


```
math display="block" | math display="blo
```

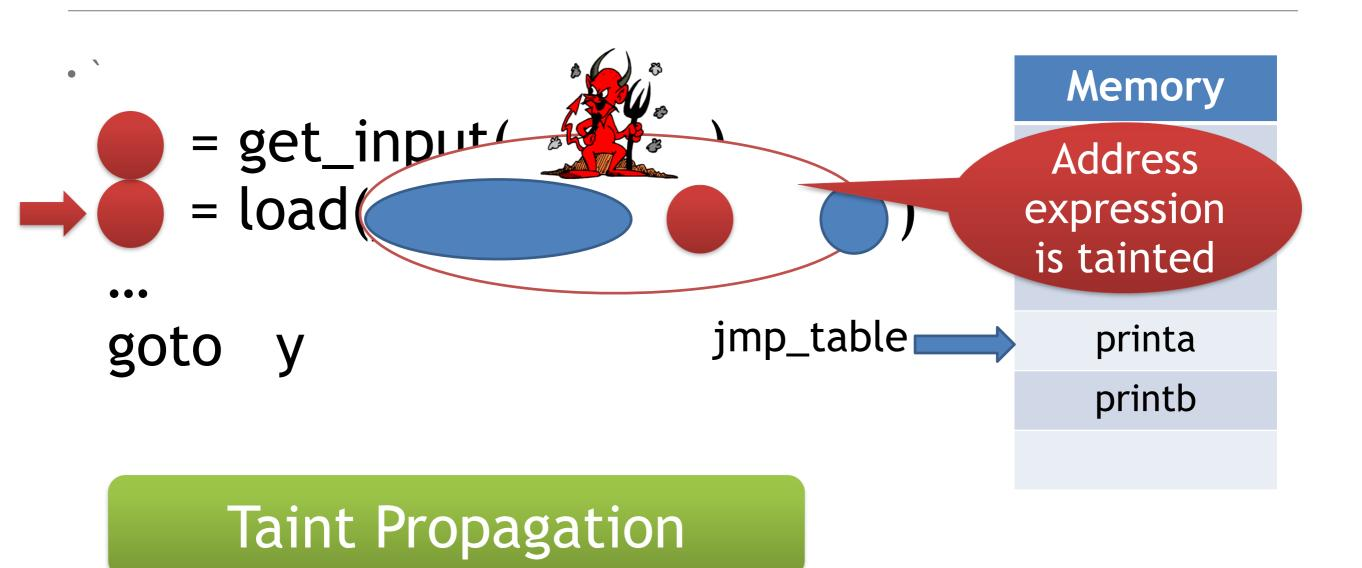




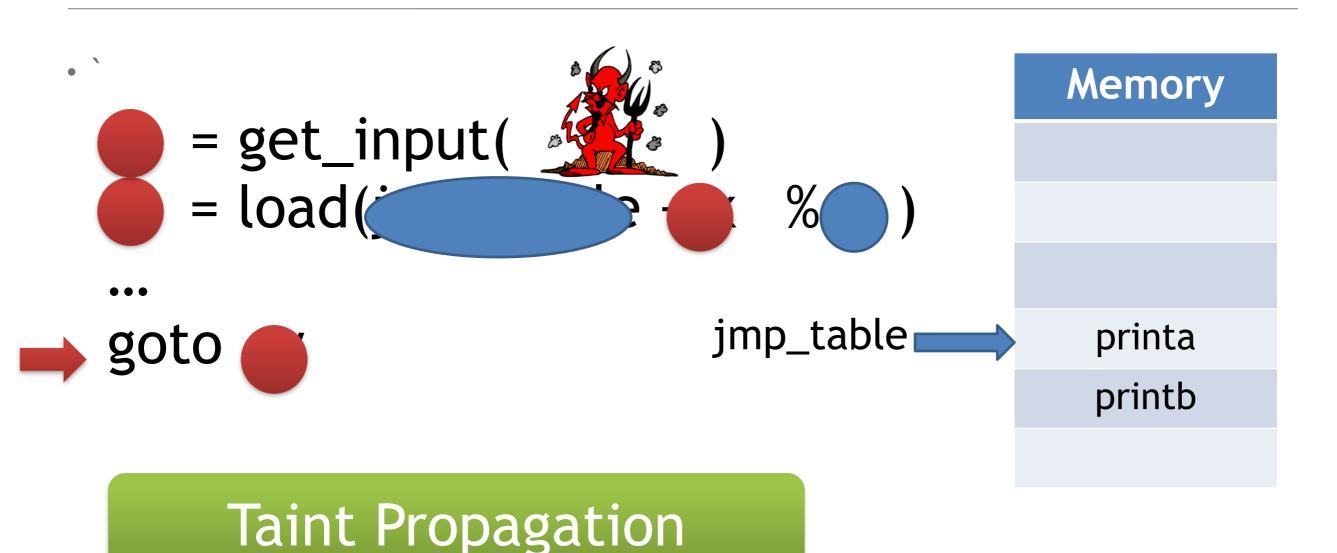




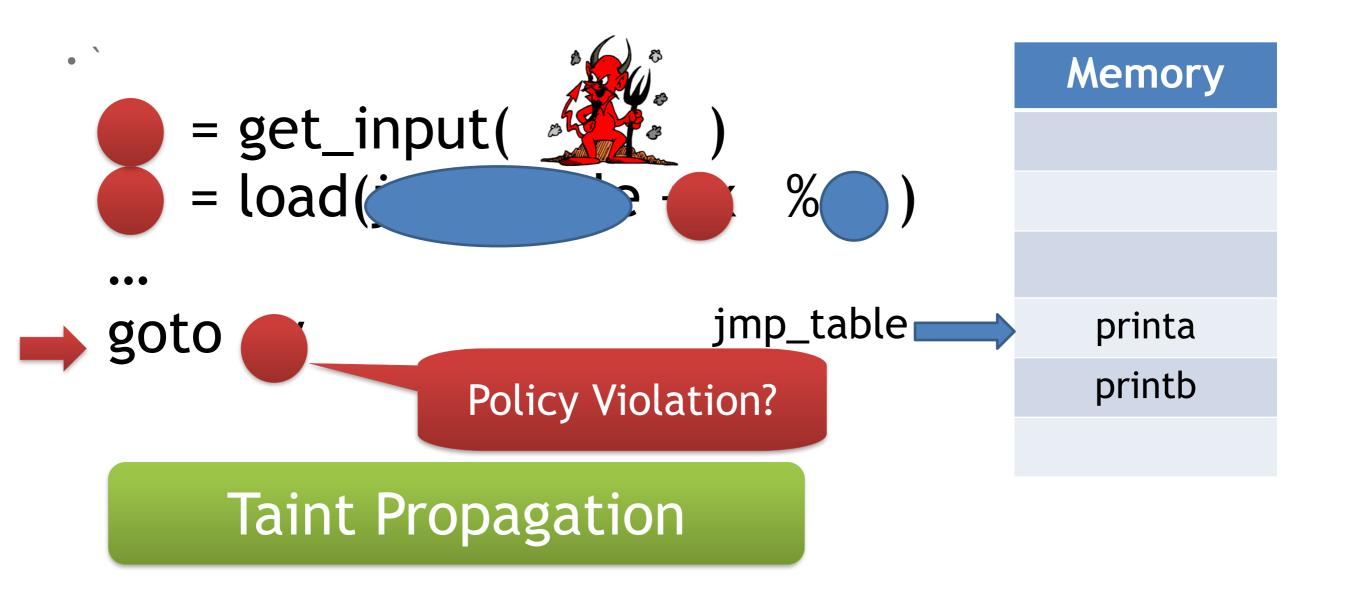




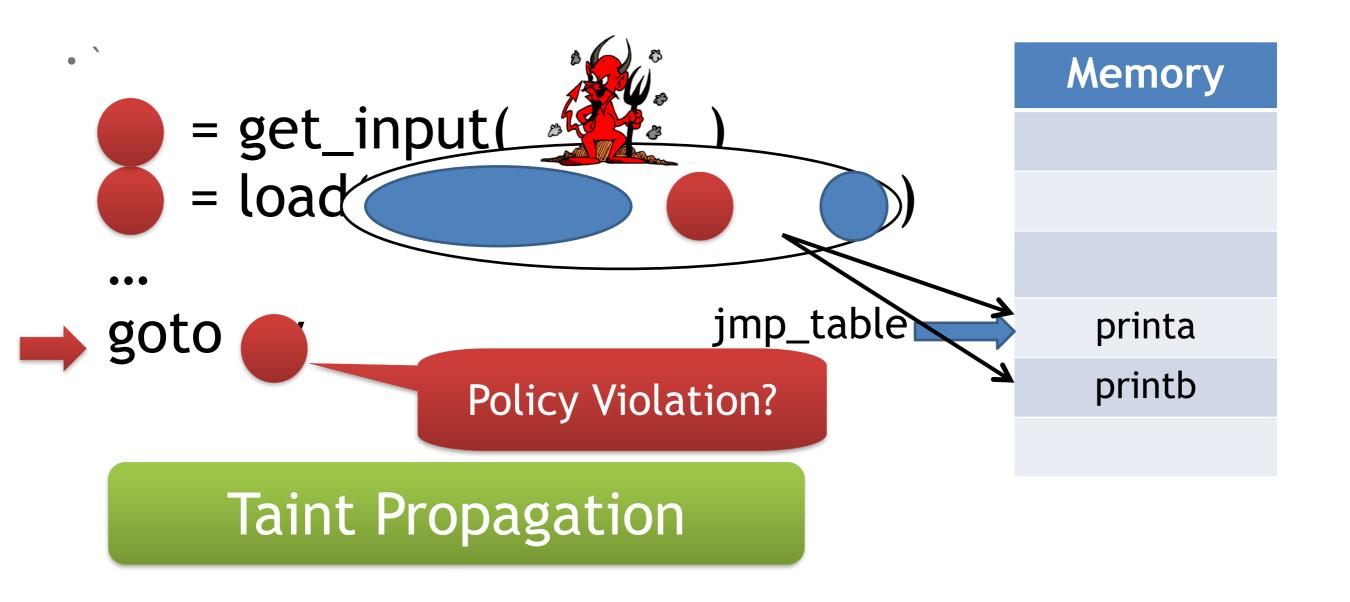




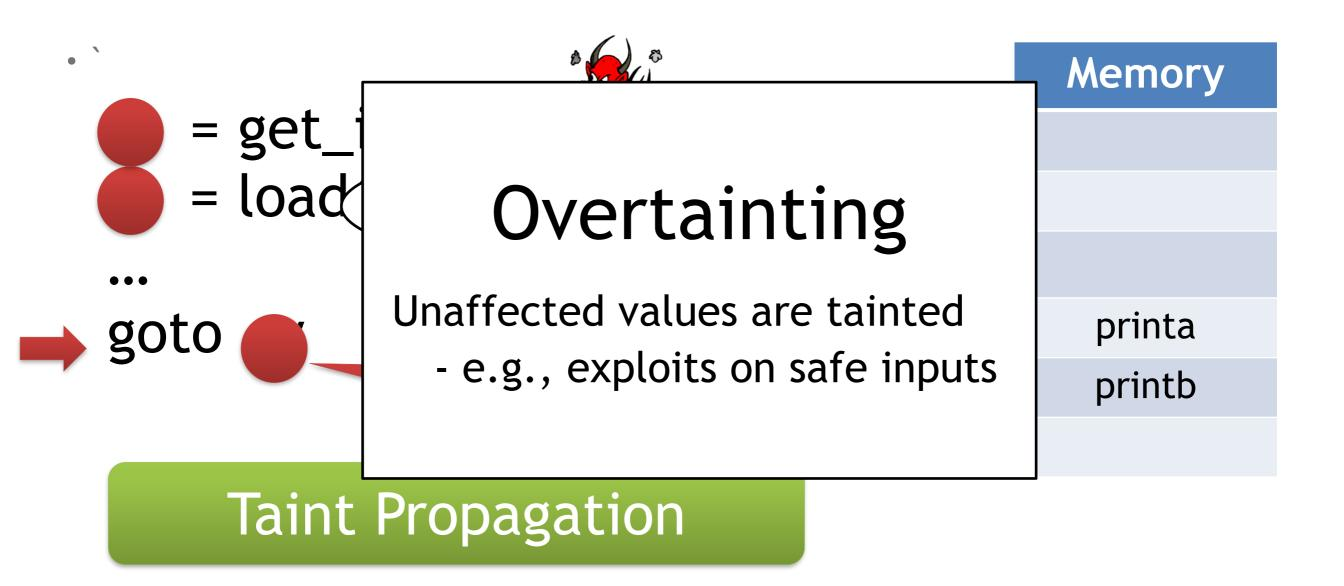
















State-of-the-Art is not perfect for all programs

Undertainting: Policy may miss taint

Overtainting:
Policy may wrongly
detect taint



Compatibility with Existing Code

- Does TaintCheck raise false alerts?
- Networked programs: 158K+ DNS queries
 - No false +ves
- All (!!) client and non-network programs (tainted data is stdin):
 - Only vim and firebird caused false +ves (data from config files used as offset to jump address)



Attack Detection: Synthetic + Actual Exploits

Program	Overwrite Method	Overwrite Target	Detected
ATPhttpd	buffer overflow	return address	~
synthetic	buffer overflow	function pointer	~
synthetic	buffer overflow	format string	~
synthetic	format string	none (info leak)	~
cfingerd	syslog format string	GOT entry	~
wu-ftpd	vsnprintf format string	return address	~



Evaluation - Evaluation of attack detection

- Synthetic exploits
 - They wrote small programs for:

Return Address	Function Pointer	Format String
"gets" for long input	Same	Line input from user
Overwrote the stack – overwrote return address	Overwrote the stack – overwrote function pointer	Overwrote format string
Attack detected as return addr was tainted from user input	Attack detected as func pointer was tainted from user input	TaintCheck determined correctly when the format string was tainted



Evaluation - Evaluation of attack detection

 Actual exploits: TaintCheck evaluated on exploits to three vulnerable servers: a web server, a finger daemon, and an FTP server.

ATPhttpd exploit	cfingerd exploit	wu-ftpd exploit
Web server program	Finger daemon	ftp
Ver 0.4b and lower are vulnerable to buffer overflow	Ver 1.4.2 and lower are vulnerable to format string	Version 2.6.0 of wu-ftpd has a format string vulnerability in a call to vsnprintf.
malicious GET request with a very long file name (shellcode and a return address) was sent to server. Return address overwritten so when func retruns it jumps to shell code inside the file name -> remote shell for attacker	When prompts for a user name, exploit responds with a string beginning with "version" + malicious code - cfingerd copies the whole string into memory, but only reads to the end of the string "version". Malicious code in memory starts working	Format string to overwrite the return address was detected
TaintCheck detected return addr was tainted and identified the new value	Detected also	TaintCheck successfully detects both that the format string supplied to vsnprintf is tainted, and that the overwritten return address is tainted.

Fall 1400

Ce 815 - Taint Analysis

[CS-6V81]

Performance Evaluation – CPU Bound Process

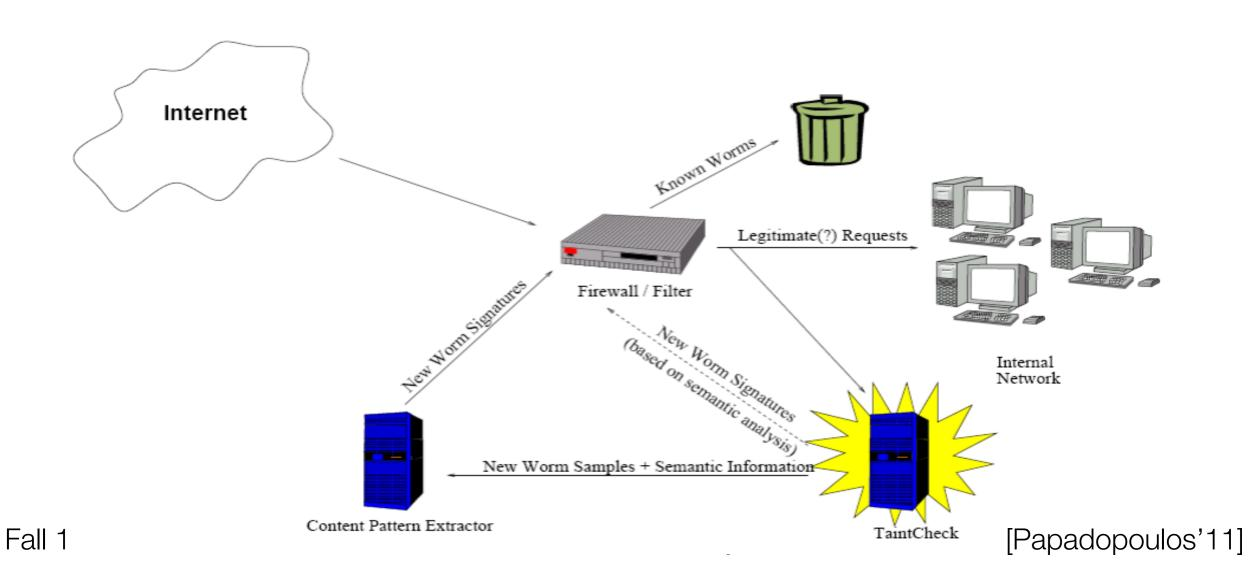


- Hardware: 2.00 GHz Pentium 4, 512 MB RAM, RedHat 8.0
- Application: bzip2(15mb)
 - Normal runtime 8.2s
 - Valgrind nullgrind skin runtime: 25.6s (3.1x)
 - Memcheck runtime: 109s (13.3x)
 - TaintCheck runtime: 305s (37.2x)



Automatic Signature Generation

- Automatic semantic analysis based signature generation
 - Find value used to override return address typically fixed value in the exploit code
 - Sometimes as little as 3 bytes! See paper for details



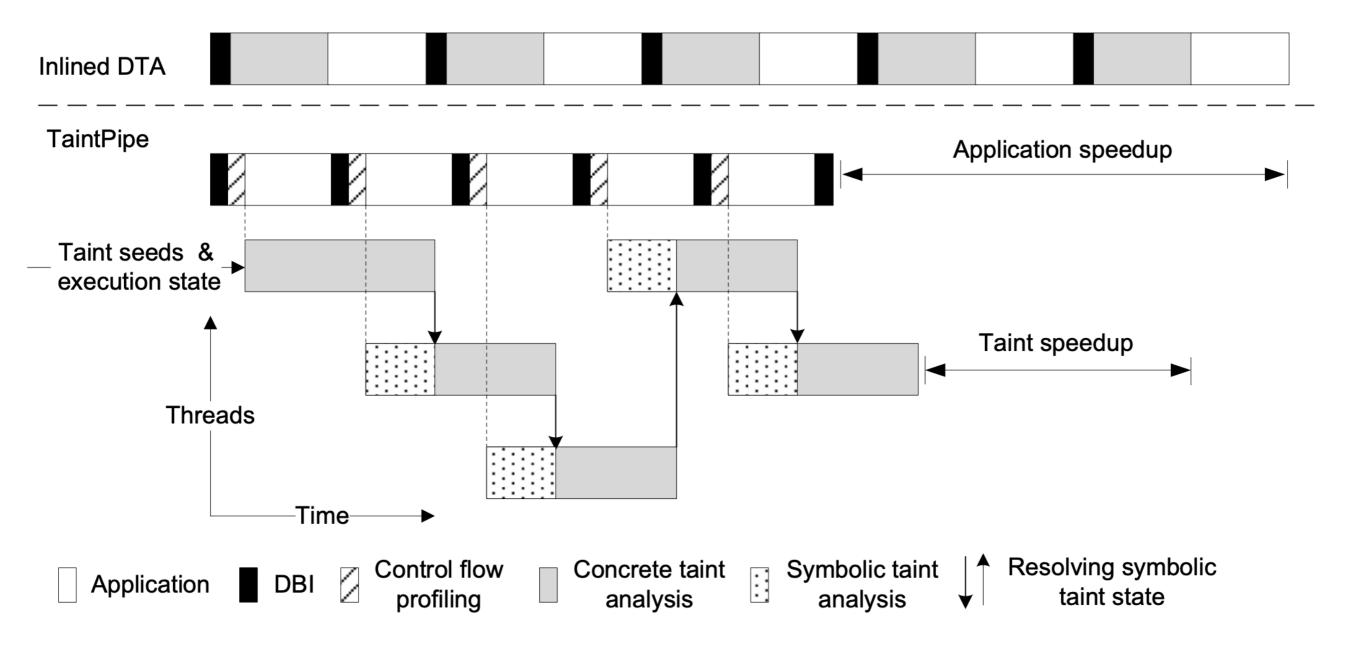




- Improving performance:
 - TaintPipe: Pipelined Symbolic Taint Analysis, Jiang Ming, Dinghao Wu, Gaoyao Xiao, Jun Wang, and Peng Liu, Usenix Security 2015.
 - DECAF++: Elastic Whole-System Dynamic Taint Analysis, Ali Davanian, Zhenxiao Qi, Yu Qu, and Heng Yin, Raid 2019.
 - SelectiveTaint: Efficient Data Flow Tracking With Static Binary Rewriting,
 Sanchuan Chen, Zhiqiang Lin, and Yinqian Zhang, Usenix Security, 2021
- Extending to GPU
 - GPU Taint Tracking, Ari B. Hayes, Lingda Li, Mohammad Hedayati,
 Jiahuan He, Eddy Z. Zhang, Kai Shen, Usenix ATC, 2017.



Inlined dynamic taint analysis vs. TaintPipe.





Symbolic taint analysis on a code segment

size = getc(infile); A = -1;	
B = size + 1; C = (1 << size) - 1;	
D = num & C;	

(a) Code segment

Output	Taint state
Α	0
В	symbol1 + 1
С	(1 << symbol1) - 1
D	symbol2 & ((1 << symbol1) - 1)

(b) Symbolic taint state

Output	Taint state
Α	0
В	tag1 + 1
С	(1 << tag1) - 1
D	(1 << tag1) - 1

(c) Resolving symbolic taint state



Other Applications

• ?



Acknowledgments/References (1/2)

- [B. P. Miller'06] A Framework for Binary Code Analysis, and Static and Dynamic Patching, Barton P. Miller, Jeffrey Hollingsworth, February 2006.
- [Papadopoulos'11] CS451, Christos Papadopoulos, CSU, Spring 2011. Original slides by Devendra Salvi (2007). Based on "Dynamic Taint Analysis for Automatic Detection, Analysis, and Signature Generation of Exploits on Commodity Software", J. Newsome and D. Song, NDSS 2005.
- [EECS 583'12] Class 21 Research Topic 3: Dynamic Taint Analysis,
 University of Michigan December 5, 2012. Based on "All You Ever Wanted to
 Know about Dynamic Taint Analysis and Forward Symbolic Execution (but
 Might Have Been Afraid to Ask)", E. J. Schwartz, T. Avgerinos, D. Brumley,
 IEEE S&P, 2010.
- [Brumley'10] All You Ever Wanted to Know about Dynamic Taint Analysis and Forward Symbolic Execution (but Might Have Been Afraid to Ask), E. J. Schwartz, T. Avgerinos, D. Brumley, IEEE S&P, 2010.



Acknowledgments/References (2/2)

- [CS-6V81] System Security and Malicious Code Analysis, S. Qumruzzaman, K. Al-Naami, Spring 2012. Based on "Dynamic Taint Analysis for Automatic Detection, Analysis, and Signature Generation of Exploits on Commodity Software", J. Newsome and D. Song, NDSS 2005.
- [Salwan'15] Dynamic Binary Analysis and Instrumentation Covering a function using a DSE approach, J. Salwan, Security Day, January 2015.
- [TaintPipe'15] TaintPipe: Pipelined Symbolic Taint Analysis, Jiang Ming, Dinghao Wu, Gaoyao Xiao, Jun Wang, and Peng Liu, Usenix Security 2015.